Client-Side Web Programming: JavaScript (Part 4)


Copyright © 2024 by Robert M. Dondero, Ph.D. Princeton University

Objectives

- · We will cover:
 - React concepts
 - React examples
 - jQuery vs. React

Agenda

- React concepts
- React simple examples
- React examples
- · jQuery vs. React



Jordan Walke

Note: React == React.js == ReactJS

The fundamental idea…

- jQuery (or no client-side library)
 - HTML code contains JavaScript code
- React
 - HTML code is generated by JavaScript code

- Two styles of React programming:
 - Class-based
 - (pro) Easier to understand?
 - (con) Semi-deprecated
 - Functional
 - (pro) More succinct
 - (con) Harder to understand?
- We'll cover functional...

- Key concept: components
 - Pgmmer defines components
 - Each component is defined as a function
 - Components can be arranged hierarchically
 - Each component:
 - Can have state
 - Can accept properties (props) from parent component
 - Returns a (partial) DOM tree

- Key concept: virtual DOM
 - Corresponding to the browser DOM tree,
 React maintains a virtual DOM tree
 - For each browser DOM node, there is a virtual DOM node

- Key concept: virtual DOM (cont.)
 - At initial rendering, and when the state of a component changes:
 - Component (typically) returns a (partial) DOM tree
 - React updates the virtual DOM tree with the component's (partial) DOM tree
 - React compares the updated virtual DOM tree with the previous version to determine diffs
 - Using diffs, React reconciles the virtual DOM tree and browser DOM tree
 - Updates the smallest possible browser DOM subtree

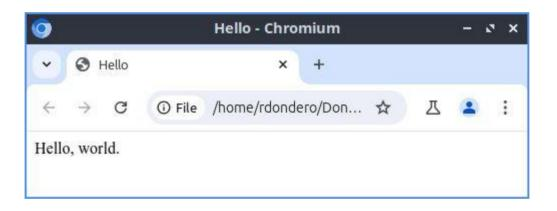
- Key supporting technology: JSX (JavaScript XML)
 - Allows embedding of HTML-like code
 (actually, XML code) in JavaScript code

- Key concept: React bundles
 - Typically React programmers use WebPack,
 Next.js, Vite, ... to create a React bundles
 - Here, for simplicity, we will not create React bundles
 - But see next lecture

Agenda

- React concepts
- React simple examples
- React examples
- · jQuery vs. React

See <u>reacthello.html</u>

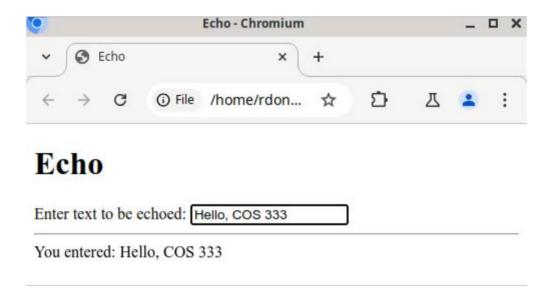


- See <u>reacthello.html</u> (cont.)
 - Things to note:
 - Overall structure
 - (Minimal) use of HTML
 - Use of JSX
 - Defining a component
 - Which returns a partial DOM tree

- See <u>reacthello.html</u> (cont.)
 - Things to note:
 - React.StrictMode
 - "Lets you find common bugs in your components early during development."
 - "Use StrictMode to enable additional development behaviors and warnings for the component tree inside."

https://react.dev/reference/react/StrictMode

· See reactecho1.html



- See <u>reactecho1.html</u> (cont.)
 - Things to note:
 - useState hook
 - Defines a **state** variable and a function that can be called to change its value
 - When a component's state changes, React:
 - Uses state to create and return a (partial) DOM tree
 - Update virtual DOM tree with partial DOM tree
 - Compares new virtual DOM tree with old
 - Reconciles virtual DOM tree with browser DOM tree

Aside: Arrow Functions

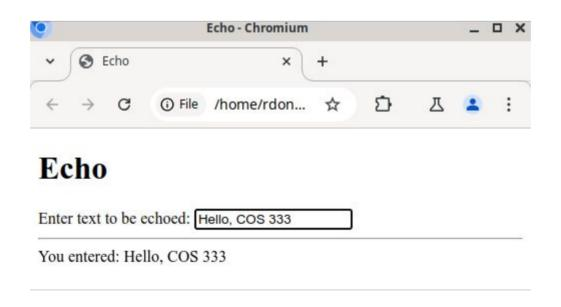
- Arrow function def expressions
 - Informally arrow functions
 - Arrow functions vs ordinary functions:
 - Often more succinct
 - Same semantics mostly!!!
 - See Appendix 1 for more information

Aside: Arrow Functions

· See arrow.js

```
$ node arrow.js
25
25
25
25
30
30
30
30
hi
hi
hi
$
```

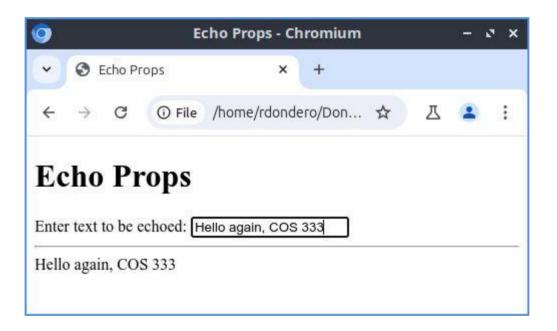
- See <u>reactecho2.html</u> (cont.)
 - Things to note:
 - Uses arrow functions exclusively



- See <u>reactecho3.html</u> (cont.)
 - Things to note:
 - Uses arrow functions as callbacks



· See reactecho4.html



- · See <u>reactecho4.html</u> (cont.)
 - Things to note:
 - Components arranged in a tree (hierarchy)
 - Use of a prop to send data downward
 - From parent component to child component
 - From Echo to EchoOutput
 - Use of a prop to send data upward
 - From child component to parent component
 - From EchoInput to Echo
 - Prop must be a callback function

• Question:

- How does a parent component send data to a child component?

Answer:

Props

• Question:

- How does a child component send data to its parent component?

Answer:

Props that reference callback functions

· See reactdatetime.html



Good afternoon

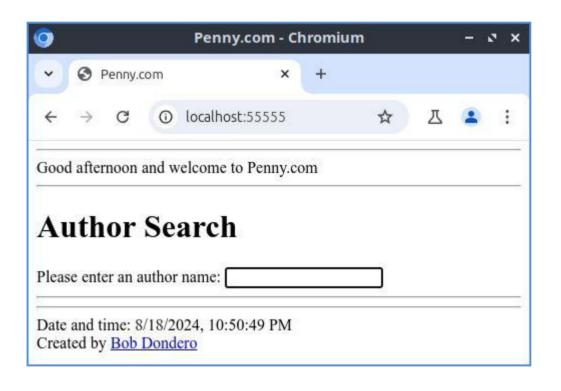
The current date and time are 10/28/2024, 8:27:05 PM

- See <u>reactdatetime.html</u> (cont.)
 - Things to note:
 - useEffect hook
 - React.useEffect(f);
 - » Call f () at initial render and every subsequent render
 - React.useEffect(f, []);
 - » Call f () at initial render
 - React.useEffect(f, [statevar]);
 - » Call f () at initial render and when statevar changes

Agenda

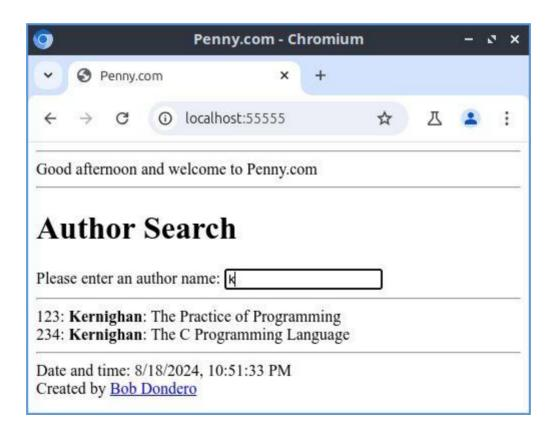
- React concepts
- React simple examples
- React examples
- · jQuery vs. React

See <u>PennyReact1</u> app

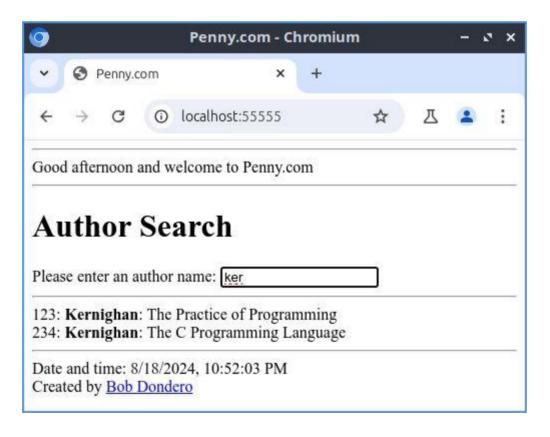


Thanks, in part, to Liam Esparraguara ('24)

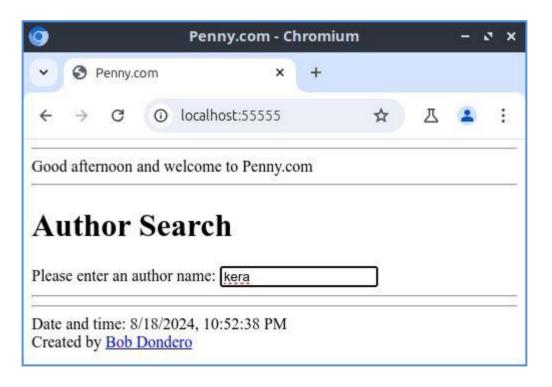
· See **PennyReact1** app (cont.)



· See **PennyReact1** app (cont.)



· See **PennyReact1** app (cont.)



- See <u>PennyReact1</u> app (cont.)
 - runserver.py
 - penny.sql, penny.sqlite
 - database.py
 - penny.py
 - index.html

- Problem (not really, but let's pretend)
 - The PennySearch function is too long
 - The PennySearch component is too complex

Solution

- Factor the PennySearch function into subordinate functions
- Factor the PennySearch component into child components

- See <u>PennyReact2</u> app (cont.)
 - runserver.py
 - penny.sql, penny.sqlite
 - database.py
 - penny.py
 - index.html

Agenda

- React concepts
- React simple examples
- React examples
- · jQuery vs. React

jQuery vs. React

Repeating the fundamental idea…

jQuery

HTML code contains JavaScript code

React

HTML code is generated by JavaScript code

jQuery vs. React

jQuery

- HTML code contains JavaScript code
- Modularity by technologies

React

- HTML code is generated by JavaScript code
- Modularity by components

jQuery vs. React

- Commentary:
 - Is jQuery code more maintainable?
 - Is React code more reusable?

Summary

- We have covered:
 - React concepts
 - React examples
 - jQuery vs. React
- See also:
 - Appendix 1: Arrow functions

Appendix 1: Arrow Functions

- Recall from JavaScript lectures...
- Question: How is this bound within a function f()?
- Answer: Depends upon how f() is called:

Function Call	Binding of this
f()	In f(), this is undefined
o.f()	In f(), this is bound to o
new f()	In f(), this is bound to a new empty object

Some terms for this lecture:

- Ordinary function: a non-arrow function
- Ordinary variable: a non-this variable

- Arrow function def expressions
 - Informally arrow functions
 - Arrow functions vs ordinary functions:
 - More succinct
 - Same semantics mostly!!!

Aside: setInterval & setTimeout

In browsers:

```
window.setInterval(f, ms);
// Call f every ms milliseconds
window.setTimeout(f, ms);
// Call f after ms milliseconds
We have seen
```

In Node.js:

```
setInterval(f, ms);
// Call f every ms milliseconds

setTimeout(f, ms);
// Call f after ms milliseconds

now
```

- Fact 1: In an ordinary function...
 - The value of this is determined dynamically
 - Based upon the call
 - o.f()
 - In the function this is bound to o
 - f()
 - In the function this is undefined

See <u>arrow1.js</u>

- Notes:
 - Global code calls main()
 - main() calls blueCar.writeColor()
 - blueCar.writeColor() calls setTimeout()
 - setTimeout() calls given ordinary function
 - As f (), not as ○.f()
 - In ordinary function, this is undefined

- Fact 2: In an ordinary function...
 - The value of an ordinary variable is determined statically
 - Based upon program block structure

See <u>arrow2.js</u>

- Notes:
 - Global code calls main()
 - main() calls blueCar.writeColor()
 - blueCar.writeColor() calls setTimeout()
 - setTimeout() calls given ordinary function
 - As f (), not as ○.f()
 - In ordinary function, this is undefined
 - But the ordinary function doesn't use this!

- Fact 3: In an arrow function...
 - The value of this (and any ordinary variable) is determined statically
 - Based upon program block structure

See <u>arrow3.js</u>

- Notes:
 - Global code calls main()
 - main() calls blueCar.writeColor()
 - blueCar.writeColor() calls setTimeout()
 - setTimeout() calls given arrow function
 - As f (), not as ○.f()
 - In arrow function, this is bound to blueCar

- Question: Why use arrow functions?
- Answer 1: They're often more succinct
- Answer 2: this is defined statically

 Arrow functions often are appropriate as callback functions